

# WEIGHT OF MATERIAL RECYCLED

Mercat Tours Ltd. EH1 1QR - PC7099 December 2022 01

Weight of	December 2022	Total since
Material	(kg)	January 2022
Recycled		(kg)
40L Glass Caddy	45.00	600.00
Uplift		
Paper	11.60	92.80
Cardboard bundles	42.00	399.00
Plastic Bottles	2.00	17.00
Cans	0.00	6.00

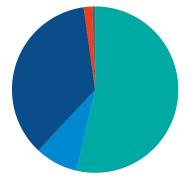
# Monthly Carbon Report

We work with over 2000 businesses in central Scotland, including SMEs, international corporations and Business Improvement Districts in Edinburgh and Glasgow. As a social enterprise, we Gift Aid a percentage of our profits to the environmental charity Changeworks who work to reduce carbon emissions and eliminate fuel poverty in Scotland. Our goal is to help all our clients reduce their waste, carbon and costs. This report can help us and you do just that. It is a useful tool that allows you to monitor the amount of recycling and general waste your business produces, the amount of carbon diverted and the recycling rate achieved. It provides information from previous months, allowing you to monitor your progress. We love shouting about the work we do and who we work with! If you want to shout about the amazing work you are doing too, tweet us at @ChangeworksRecy or contact your Client Relationship Manager to find out about how we can help you shout louder!





# Since January 2022



DISCLAIMER: Please note that the weight of the material collected is calculated by using average weights of bags or bins for the respective material. If you want a more accurate measurement, please contact your Client Relationship Manager or our service team to schedule a waste audit.



# CARBON **DIVERTED**

Mercat Tours Ltd. EH1 1QR - PC7099 December 2022 02

Carbon Diverted	December 2022	Total since
	(kg)	January 2022
		(kg)
40L Glass Caddy	33.98	453.03
Uplift		
Paper	6.35	50.77
Cardboard bundles	22.97	218.27
Plastic Bottles	2	17.00
Cans	0	13.24

Over the last month you have saved the equivalent of one HGV truck driving...



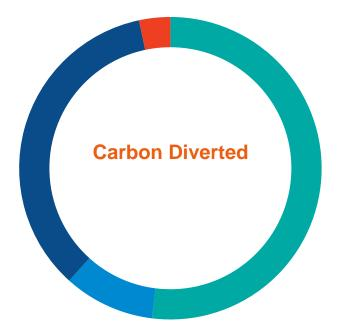
Since January 2022 the equivalent of



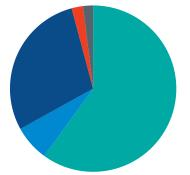
December 2022



December 2022



# Since January 2022



DISCLAIMER: Please note that the weight of the material collected is calculated by using average weights of bags or bins for the respective material. If you want a more accurate measurement, please contact your Client Relationship Manager or our service team to schedule a waste audit.



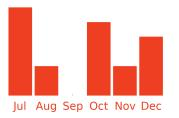
TREND -		
June - December		

Mercat Tours Ltd. EH1 1QR - PC7099 December 2022 03

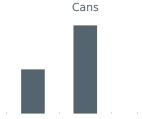
40L Glass Caddy Up



Plastic Bottles



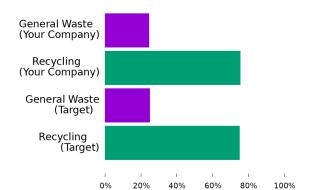




Jul Aug Sep Oct Nov Dec

# Cardboard bundles

**RECYCLING RATE** 





## 1 - System Redesign

Redesigning the internal bin layout can maximise your recycling rates and reduce the risk of recyclables going to general waste.

### 2 - Stickers and Posters

Labelling your bins and putting up posters significantly reduces the risk of contamination and confusion over where materials go.

### 3 - Staff Training & Enhanced Communications

Using clearly labelled bins is not difficult, but there is often a lot of confusion regarding which materials go where and why. Staff training can help reduce confusion and in turn the risk of contamination.

Please contact your Client Relationship Manager or our service team to schedule a site visit to implement these changes.

DISCLAIMER: Please note that the weight of the material collected is calculated by using average weights of bags or bins for the respective material. If you want a more accurate measurement, please contact your Client Relationship Manager or our service team to schedule a waste audit.